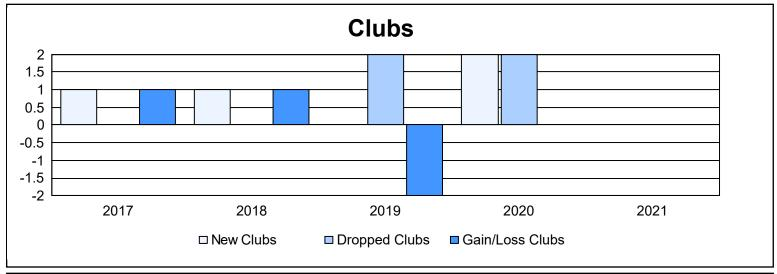
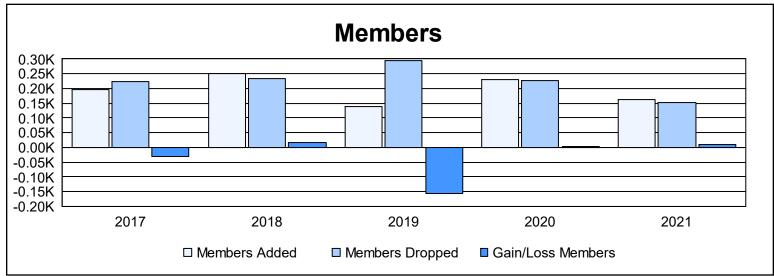
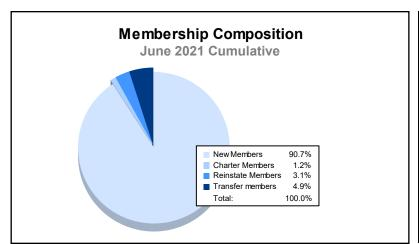
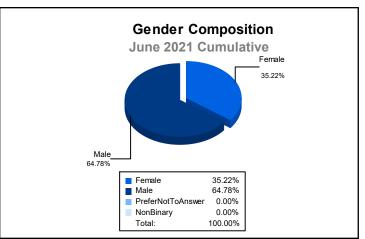
District 23 B As of June 2021 Cumulative

Year	New Clubs	Dropped Clubs	Gain/ Loss Clubs	New Members	Charter Members	Reinstate Members	Transfer Members	Total Member Added	Total Members Dropped	Gain/ Loss Members
2016-2017	1	0	1	142	38	10	5	195	225	-30
2017-2018	1	0	1	201	37	6	7	251	233	18
2018-2019	0	2	-2	127	5	4	3	139	294	-155
2019-2020	2	2	0	160	58	4	8	230	228	2
2020-2021	0	0	0	147	2	5	8	162	152	10
Average	1	1	0	155	28	6	6	195	226	-31









MBR0065 Page 2 of 2 5/10/2022 2:54:13AM